

MONTHLY MEMBERSHIP PROGRESS REPORT

District 27 C2

Results as of: 02/28/2019

LOCATION WISCONSIN GMT: OPEN **GMT CA** Clubs Members RESULTS FOR 2018-2019 RESULTS FOR 2018-2019 NEW CLUB GOAL NEW CLUBS DROPPED CLUBS MEMBER GROWTH NET MEMBER GROWTH DROPPED QUARTER QUARTER GOAL ACTUAL MEMBERS ACTUAL

 QUARTER
 NEW CLUB GOAL
 NEW CLUBS
 DROPPED CLUBS

 JULY/AUG/SEPT
 0
 0
 2

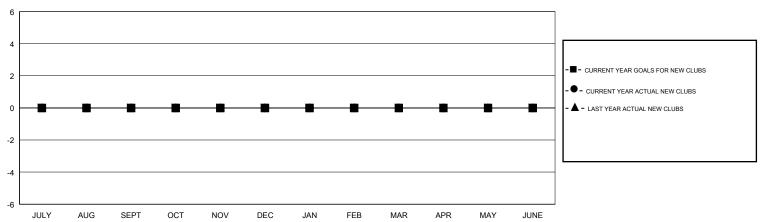
 OCT/NOV/DEC
 0
 0
 0


 JAN/FEB/MAR
 0
 0
 1

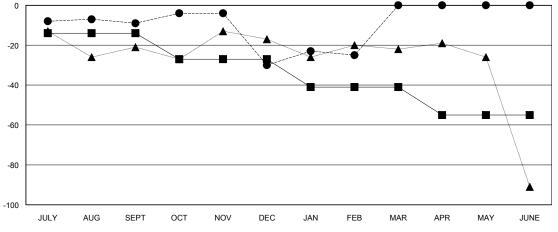
 APR/MAY/JUNE
 0
 0
 0

(including transfers) -14 18 25 JULY/AUG/SEPT -13 23 42 OCT/NOV/DEC 22 14 -14 JAN/FEB/MAR 0 0 -14 APR/MAY/JUNE

GOALS AND ACTUAL NEW CLUBS CUMULATIVE







-■- MEMBER GROWTH NET GOAL	
- ● - MEMBER GROWTH ACTUAL	
- ▲ - LAST YEAR MEMBERSHIP ACTUAL	

DROPPED CLUBS: 3		22 CLUBS OF 44 ADDED 1 OR MORE NEW MEMBERS	GENDER DISTRIBUTION MALE 1,036 (74.11%) FEMALE 362 (25.89%)
DROPPED MEMBERS			Women Percentage Fiscal Year Goal: 29%
DECEASED CLUB CANCELLED	16 0	CLICK HERE FOR CUMULATIVE MEMBERSHIP DATA	TOTAL FAMILY UNIT MEMBERS
OTHER	65		FAMILY MEMBERS PAYING HALF DUES
TOTAL	81		

343

173